

#### Jeep Wrangler 4 Door (Unlimited) Side Steps

**Product Number: J1002** 

Application: 2007-2012 Jeep Wrangler 4 door 2 steps per side

Made in the U.S.A.!

## **SAFETY**

#### Your safety and the safety of others is very important.

- In order to help you make informed decisions about safety, we have provided installation instructions and other information.
- These instructions alert you to potential hazards that could hurt you or others.
- Please do a job safety analysis (JSA) before each task to identify potential hazards for your situation and remove/protect against them.
- You must use your own good judgment, and take your time.

Read and understand all safety precautions and instructions before installing this product.

ALL LIABILITY FOR INSTALLATION AND USE OF THIS PRODUCT RESTS WITH THE OWNER.

CARELESS INSTALLATION AND OPERATION CAN RESULT IN SERIOUS INJURY OR EQUIPMENT DAMAGE.

# **Injury Hazard**

#### Failure to observe these instructions could lead to severe injury or death.

	A ./			
<ul> <li>□ Always remove jewelry and wear eye protection.</li> <li>□ Always use extreme caution when jacking up a vehicle for work. Set er</li> </ul>				
	lifting points. Use jack stands.			
■ Always use appropriate and adequate care in lifting components into				
	Always insure components will remain secure during installation and operation.			
	Always wear safety glasses when installing this kit. A drilling operation will			
	cause flying metal chips. Flying chips can cause serious eye injury.			
	Always use extreme caution when drilling on a vehicle. Thoroughly inspect the			
	area to be drilled (on both sides of material) prior to drilling, and relocate any			
	objects that may be damaged.			
	Always use extreme caution when cutting and trimming during fitting.			
	Always tighten all nuts and bolts securely per installation instructions.			
	Always route electrical cables carefully. Avoid moving parts, components that			
	become hot and rough or sharp edges.			
	<b>Always</b> insulate and protect all exposed wiring and electrical terminals.			
	Always perform regular inspections and maintenance on mounts and related			
	hardware.			



# **Installation Instructions Jeep Wrangler 4 Door (Unlimited) Side Steps**

**Product Number: J1002** 

Application: 2007-2012 Jeep Wrangler 4 door 2 steps per side

**PATENT NOTE:** There is one or more patent pending that covers this vehicle step assembly. Making or selling reproductions of the vehicle step assembly without prior written permission from Fab Fours Inc. is prohibited, except as allowed under the U.S. patent laws.

#### I. Overview

Congratulations on your new purchase of the industries' best and most stylish Side Step available for the 2007-2012 Jeep Wrangler Unlimited! These Side Steps have been **engineered** for strength.

Your Side Steps are designed in 3-D from digitized data, CNC laser cut, fabricated, and powder coated... all in the U.S.A.

Enjoy the fit and finish of quality Side Steps from FabFours Inc.



# **Installation Instructions Jeep Wrangler 4 Door (Unlimited) Side Steps**

**Product Number: J1002** 

Application: 2007-2012 Jeep Wrangler 4 door

2 steps per side

### **II. Tools Required**

- Socket Wrench with 6" Extension
- 7/16" socket
- 7/16" combination wrench
- Rubber mallet
- Torque wrench

#### **III. Kit Contents**

	QTY	DESCRIPTION	FAB FOURS PART NUMBER
*	x 1	Passenger-side Side Step	20395
B B	x 1	Driver-side Side Step	20394
HW	x 1	J1002 Hardware Kit	J1002-HW
NOTE A COMMO	x 1	J1002 Instruction Manual	J1002-IM



## Jeep Wrangler 4 Door (Unlimited) Side Steps

**Product Number: J1002** 

Application: 2007-2012 Jeep Wrangler 4 door 2 steps per side

#### IV. Included Hardware

J1002-HW

#### No Hardware needed.

Note: this step uses factory hardware.



# Jeep Wrangler 4 Door (Unlimited) Side Steps

**Product Number: J1002** 

Application: 2007-2012 Jeep Wrangler 4 door 2 steps per side

#### V. Installation of FabFours Side Steps

1. Identify the driver side FabFours Side Step. The driver side FabFours Side Step is shown below:

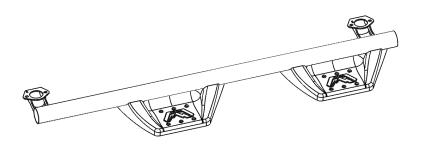


Figure 1 - DRIVER SIDE FABFOURS SIDE STEP

2. From underneath the driver side of the vehicle. Remove the three body bolts and large washers from the inside the three body mount frame buckets. Remove the remaining six body mount bolts and set all hardware aside as they will be reinstalled later. NOTE: the step is designed to bolt to the inside of the body mount bucket and around the rubber body mount.



# **Installation Instructions Jeep Wrangler 4 Door (Unlimited) Side Steps**

**Product Number: J1002** 

Application: 2007-2012 Jeep Wrangler 4 door 2 steps per side

3. As the bolt passes through the bracket flange, install the factory nut on the back side. **Do not tighten!** 

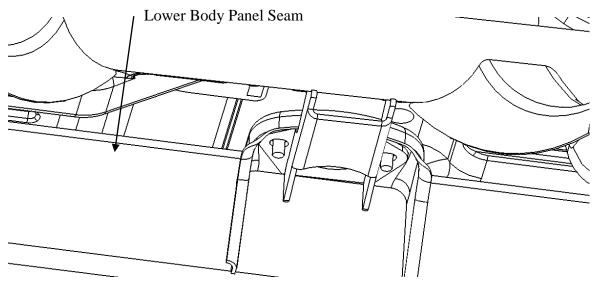


Figure 2 - INSTALLING THE FIRST BOLT

- 4. Repeat step three for the remaining five body mount bolts. **Do not tighten!**
- 5. Once all fasteners have been loosely threaded into position, the step can be adjusted front or back as needed to best match your vehicle installation requirements.
- 6. With all hardware in place, the fasteners can be tightened.
- 7. Re-install the three body bolts and large washer.
- 8. Torque all hardware to factory spec.



#### Jeep Wrangler 4 Door (Unlimited) Side Steps

**Product Number: J1002** 

Application: 2007-2012 Jeep Wrangler 4 door 2 steps per side

9. Install End Caps (61367) on your driver side FabFours Side Step with the logo level to the ground. If needed, a rubber mallet can be used to fully seat the end caps into the FabFours Side Step tube as shown in Figure 4.

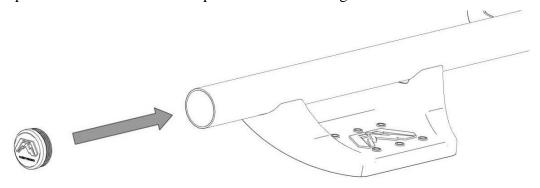


Figure 6 - INSTALLING THE FABFOURS SIDE STEP END CAPS

- 10. Congratulations, your new FabFours Side Step has been installed successfully on the driver side of your vehicle!
- 11. Identify the passenger side FabFours Side Step. The passenger side FabFours Side Step is shown below:

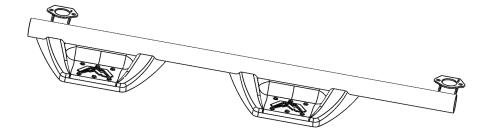


Figure 7 - PASSENGER SIDE FABFOURS SIDE STEP

- 12. Repeat the steps above to install the passenger side FabFours Side Step.
- 13. Congratulations, your new FabFours Side Step has been installed successfully on the passenger side of your vehicle!



### Jeep Wrangler 4 Door (Unlimited) Side Steps

**Product Number: J1002** 

Application: 2007-2012 Jeep Wrangler 4 door 2 steps per side

# VI. Maintenance/Care

■ Periodically check and tighten all fasteners.


☐ Stripped, fractured, or bent bolts or nuts need to be replaced.

☐ After washing of the vehicle make sure to fully dry all surfaces

#### VII. Contact Information

FabFours Inc. Phone (866)-385-1905 1312 Camp Creek Rd Fax (866)-574-1424

Lancaster, SC 29720 Email Support@fabfours.com



More than expected... Better than expected

Made in the U.S.A.!